## REAR AXLE LH HUB BOLT REPLACEMENT

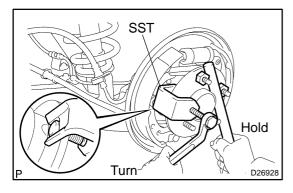
300BA-01

HINT:

**COMPONENTS:** 

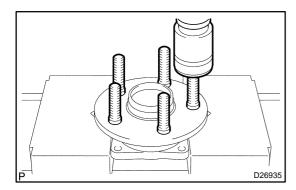
FF: See page 30–62 4WD: See page 30–65

- 1. REMOVE REAR WHEEL
- 2. SEPARATE REAR DISC BRAKE CALIPER ASSY, LH (DISC REAR BRAKE TYPE) (See page 30–63)
- 3. REMOVE REAR DISC (DISC REAR BRAKE TYPE)
- 4. SEPARATE REAR STABILIZER LINK ASSY LH (4WD DRIVE TYPE) (See page 30-66)
- 5. REMOVE REAR AXLE SHAFT LH NUT (4WD DRIVE TYPE) (See page 30–66) SST 09930–00010
- 6. REMOVE REAR BRAKE DRUM SUB-ASSY (DRUM REAR BRAKE TYPE)
- 7. SEPARATE SPEED SENSOR REAR LH (4WD DRIVE TYPE) (See page 30-66)
- 8. REMOVE PARKING BRAKE SHOE STRUT SET LH (4WD DRIVE TYPE) (See page 32-41) SST 09703-30010
- 9. REMOVE FRONT BRAKE SHOE (4WD DRIVE TYPE) (See page 32-41) SST 09718-00010
- 10. REMOVE REAR BRAKE AUTOMATIC ADJUST LEVER LH (4WD DRIVE TYPE) (See page 32–41)
- 11. REMOVE REAR BRAKE SHOE (4WD DRIVE TYPE) (See page 32-41) SST 09718-00010
- 12. SEPARATE PARKING BRAKE CABLE ASSY NO.3 (4WD DRIVE TYPE) (See page 32-41)
- 13. SEPARATE REAR BRAKE TUBE NO.4 (4WD DRIVE TYPE) (See page 30–66) SST 09023–00100
- 14. SEPARATE REAR SUSPENSION ARM ASSY NO.1 LH (4WD DRIVE TYPE) (See page 30-66)
- 15. SEPARATE UPPER CONTROL ARM ASSY (4WD DRIVE TYPE) (See page 30-66)
- 16. REMOVE AXLE ASSY RR LH (4WD DRIVE TYPE) (See page 30-66)
- 17. REMOVE REAR WHEEL BEARING DUST DEFLECTOR NO.1 LH (4WD DRIVE TYPE) (See page 30–66)
- 18. REMOVE REAR AXLE HUB & BEARING ASSY LH (4WD DRIVE TYPE) (See page 30–66)



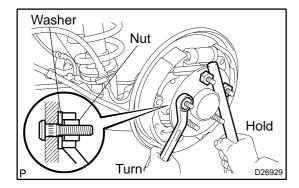
- 19. REMOVE REAR AXLE LH HUB BOLT (2WD DRIVE TYPE)
- (a) Using SST and a hammer handle or an equivalent, remove the LH hub bolt.

SST 09628-10011



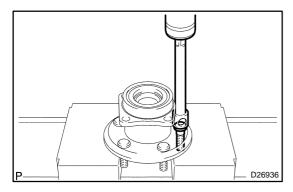
## 20. REMOVE REAR AXLE LH HUB BOLT (4WD DRIVE TYPE)

(a) Using a press, remove the LH hub bolt.



## 21. INSTALL REAR AXLE LH HUB BOLT (2WD DRIVE TYPE)

- (a) Install a washer and nut to a new LH hub bolt as shown in the illustration.
- (b) Using a hammer handle or an equivalent to hold the hub & bearing assy, install the LH hub bolt by tightening the nut.



## 22. INSTALL REAR AXLE LH HUB BOLT (4WD DRIVE TYPE)

(a) Using a press and a extension bar, install a new LH hub bolt.

- 23. INSTALL REAR AXLE HUB & BEARING ASSY LH (4WD DRIVE TYPE) (See page 30-66)
- 24. INSTALL REAR WHEEL BEARING DUST DEFLECTOR NO.1 LH (4WD DRIVE TYPE) (See page 30–66)
  - SST 09608–10010, 09950–60020 (09951–00680), 09950–70010 (09951–07100)
- 25. TEMPORARY TIGHTEN UPPER CONTROL ARM ASSY (4WD DRIVE TYPE) (See page 30-66)
- 26. INSTALL AXLE ASSY RR LH (4WD DRIVE TYPE) (See page 30-66)
- 27. TEMPORARY TIGHTEN REAR SUSPENSION ARM ASSY NO.1 LH (4WD DRIVE TYPE) (See page 30–66)
- 28. INSTALL REAR BRAKE TUBE NO.4 (4WD DRIVE TYPE) (See page 30–66) SST 09023–00100
- 29. CONNECT PARKING BRAKE CABLE ASSY NO.3 (4WD DRIVE TYPE) (See page 32-41)
- 30. APPLICATION HIGH TEMPERATURE GREASE (4WD DRIVE TYPE) (See page 32-41)
- 31. INSTALL REAR BRAKE SHOE (4WD DRIVE TYPE) (See page 32–41) SST 09718–00010
- 32. INSTALL REAR BRAKE AUTOMATIC ADJUST LEVER LH (4WD DRIVE TYPE) (See page 32-41)
- 33. INSTALL FRONT BRAKE SHOE (4WD DRIVE TYPE) (See page 32-41) SST 09718-00010
- 34. INSTALL PARKING BRAKE SHOE STRUT SET LH (4WD DRIVE TYPE) (See page 32-41)
- 35. SPEED SENSOR REAR LH (4WD DRIVE TYPE) (See page 30-66)

2003 COROLLA MATRIX (RM940U)

Author: Date: 1848

- 36. CHECK REAR DRUM BRAKE INSTALLATION (4WD DRIVE TYPE) (See page 32-41)
- 37. INSTALL REAR BRAKE DRUM SUB-ASSY (DRUM REAR BRAKE TYPE)
- 38. INSTALL REAR AXLE SHAFT LH NUT (4WD DRIVE TYPE) (See page 30-66)
- 39. REMOVE REAR BRAKE DRUM SUB-ASSY (4WD DRIVE TYPE)
- 40. INSPECT BEARING BACKLASH (4WD DRIVE TYPE) (See page 30–66)
- 41. INSPECT AXLE HUB DEVIATION (4WD DRIVE TYPE) (See page 30-66)
- 42. INSTALL REAR BRAKE DRUM SUB-ASSY (4WD DRIVE TYPE)
- 43. ADJUST REAR DRUM BRAKE SHOE CLEARANCE (4WD DRIVE TYPE) (See page 32-41)
- 44. INSTALL REAR AXLE SHAFT LH NUT (4WD DRIVE TYPE) (See page 30-66)
- 45. INSTALL REAR STABILIZER LINK ASSY LH (4WD DRIVE TYPE) (See page 30-66)
- 46. BLEED BRAKE LINE (4WD DRIVE TYPE) (See page 32-6)
- 47. INSTALL REAR DISC (DISC REAR BRAKE TYPE)
- 48. INSTALL REAR DISC BRAKE CALIPER ASSY, LH (DISC REAR BRAKE TYPE) (See page 30–63)
- 49. INSTALL REAR WHEEL
  Torque: 103 N·m (1,050 kgf·cm, 76 ft·lbf)
- 50. STABILIZE SUSPENSION (4WD DRIVE TYPE)
- 51. FULLY TIGHTEN UPPER CONTROL ARM ASSY (4WD DRIVE TYPE) (See page 27–32)
- 52. FULLY TIGHTEN REAR SUSPENSION ARM ASSY NO.1 LH (4WD DRIVE TYPE) (See page 27–27)
- 53. CHECK FLUID LEVEL IN RESERVOIR (4WD DRIVE TYPE)
- 54. INSPECT AND ADJUST REAR WHEEL ALIGNMENT (4WD DRIVE TYPE) (See page 27-7)
- 55. CHECK ABS SPEED SENSOR SIGNAL (4WD DRIVE TYPE) (See page 05-316)